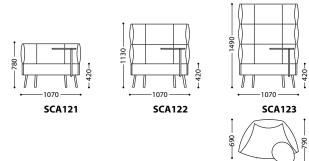
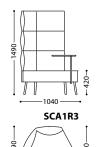
cumulus



SCA1R1 SCA1R2



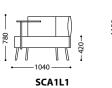
One-seater Cumulus can have backrests of three different heights with convex surfaces produced of molded polyurethane details. The lowest part of the backrest has a bulkier cushion of cut polyurethane to ensure more comfortable back support.

Optionally you can have a table with a swivel table top. It is attached to the feet frame with two bolts. For one-seater model the table can be attached either to the left side or to the right side.

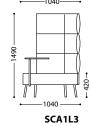
Cumulus construction comprises a separately produced backrest and a seat which allows you to combine two colour cover fabrics.

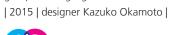
Separate Cumulus segments without one side panel can be arranged into

groups in a zigzag form or into a circle.













Frame	plywood, chipboard
Upholstery	combined 80 kg/m³ RE (rebound R-type) and 44 kg/m³ HR (high resilience) polyurethane in the seat;
	30 kg/m³ HR (high resilience) polyurethane in the backrest and 60 kg/m³ HR molded foam details
Cover	textile
Feet	metal frame, basic colors RAL 7016, 9016
Table	optional swivel table; metal support, table top MDF + HPL top layer; basic colors RAL 7016, 9016
Certificates	EN 16139:2013 including correction, EN 16139:2013/AC:2013, level of test severity L1

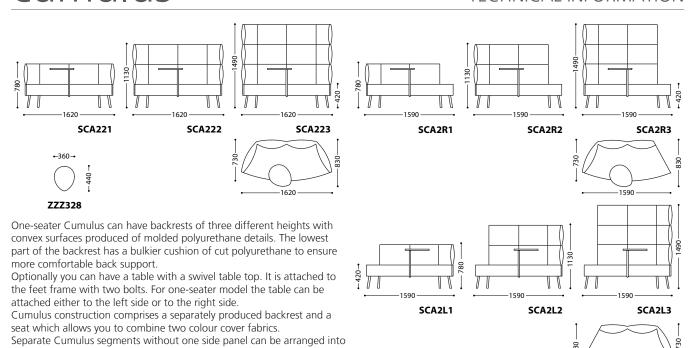
Code	Model	Average NET, kg	e weight GROSS, kg	Box dimensions* W×D×H, cm	Boxes per pallet, units
SCA121	Lounge chair with armrests (1 tier backrest)	30,5	39,3	111×76×64	3
SCA122	Lounge chair with panels (2 tier backrest)	40,5	52,5	113×78×100**	2
SCA123	Lounge chair with panels (3 tier backrest)	50,0	64,8	113×78×136**	1
SCA1L1	Lounge chair with left armrest (1 tier backrest)	26,8	35,6	111×76×64	3
SCA1L2	Lounge chair with left panel (2 tier backrest)	33,5	45,5	113×78×100**	2
SCA1L3	Lounge chair with left panel (3 tier backrest)	40,2	55,0	113×78×136**	1
SCA1R1	Lounge chair with right armrest (1 tier backrest)	26,8	35,6	111×76×64	3
SCA1R2	Lounge chair with right panel (2 tier backrest)	33,5	45,5	113×78×100**	2
SCA1R3	Lounge chair with right panel (3 tier backrest)	40,2	55,0	113×78×136**	1
ZZZ328	Optional swivel table	3,0	3,1		

^{*} with feet frame detached

Our standard transportation package consists of a few layers of plastic cover (including bubble plastic wrap) and a 5-layer cardboard box. Alternative transportation package material must be agreed upon individually.

^{**} pallet necessary

cumulus





groups in a zigzag form or into a circle. | 2015 | designer Kazuko Okamoto |





Frame	plywood, chipboard
Upholstery	combined 80 kg/m³ RE (rebound R-type) and 44 kg/m³ HR (high resilience) polyurethane in the seat;
	30 kg/m³ HR (high resilience) polyurethane in the backrest and 60 kg/m³ HR molded foam details
Cover	textile
Feet	metal frame, basic colors RAL 7016, 9016
Table	optional swivel table; metal support, table top MDF + HPL top layer; basic colors RAL 7016, 9016
Certificates	EN 16139:2013 including correction, EN 16139:2013/AC:2013, level of test severity L1

Code	Model	Average NET, kg	weight GROSS, kg	Box dimensions* W×D×H, cm	Boxes per pallet, units
SCA221	Sofa with armrests (1 tier backrest)	49,5	61,2	166×76×64	3
SCA222	Sofa with panels (2 tier backrest)	63,0	78,3	168×78×100**	2
SCA223	Sofa with panels (3 tier backrest)	76,0	94,3	168×78×136**	1
SCA2L1	Sofa with left armrest (1 tier backrest)	45,0	56,7	166×76×64	3
SCA2L2	Sofa with left panel (2 tier backrest)	55,5	70,8	168×78×100**	2
SCA2L3	Sofa with left panel (3 tier backrest)	65,0	83,3	168×78×136**	1
SCA2R1	Sofa with right armrest (1 tier backrest)	45,0	56,7	166×76×64	3
SCA2R2	Sofa with right panel (2 tier backrest)	55,5	70,8	168×78×100**	2
SCA2R3	Sofa with right panel (3 tier backrest)	65,0	83,3	168×78×136**	1
ZZZ328	Optional swivel table	3,0	3,1		

^{*} with feet frame detached

Our standard transportation package consists of a few layers of plastic cover (including bubble plastic wrap) and a 5-layer cardboard box. Alternative transportation package material must be agreed upon individually.

^{**} pallet necessary